

Optional Equipment	Note
ASR	Tractior
Tire pressure monitor	Realtim
Fast fuel fill	Rapid re
Automatic lubrication system	For regu
Automatic weighing system	Real-tim
Full LCD instrument cluster	Clearly
12.1" touch screen	Large-s

© Edited in April 2023

n	con	trol	system
---	-----	------	--------

- me tire pressure and temperature monitoring
- refueling saves time and cost
- gular grease filling in a specified amount
- ime loaded weight monitoring
- y displaying the data content
- -screen display for convenient operation

OFF-HIGHWAY MINING TRUCK SKT1605

Nominal Payload 100tonnes/110tons Gross Vehicle Weight (GVW) up to 161tonnes/177tons

Sany SKT160S mining dump truck



SANY

Gross Power 925kW

www.wme.cn/sany-mining-dump-truck/

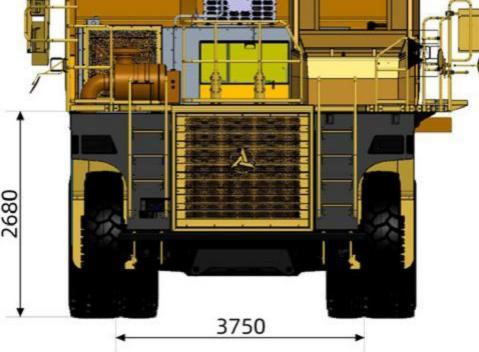
Technical Data			
Overall Parameters	Unit	Value	
Overall dimensions: L × W × H	mm/in	11,550×6,162×4,840(10,210) /455×258×191(402)	
Wheelbase	mm/in	4,300/169	
Front track width	mm/in	3,750/148	
Rear track width	mm/in	3,500/138	
Ground clearance	mm/in	500/20	
Max. steering angle of front wheels	0	40	
Min. steering radius	mm/in	13,500/531	
Gross power	kW/hp	565+140+220 /758+310+450	
Battery capacity	kW/h	147	
Max. speed	km/h/ mph	55	
Max.Gradeability	%	>30	
Struck SAE	m³/yd³	44/58	
Heaped SAE 2:1	m³/yd³	61/80	
Axle	t	40+65+65	

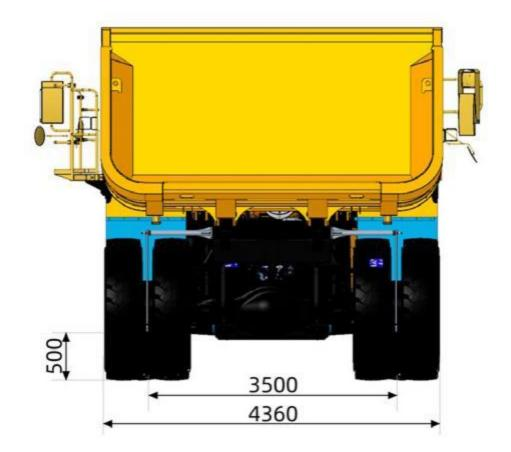
Weight Distribution

Overall Dimensions

Axle Capacity	Front Axle	Rear Axle
Unloaded	41%	59%
Loaded	21%	79%



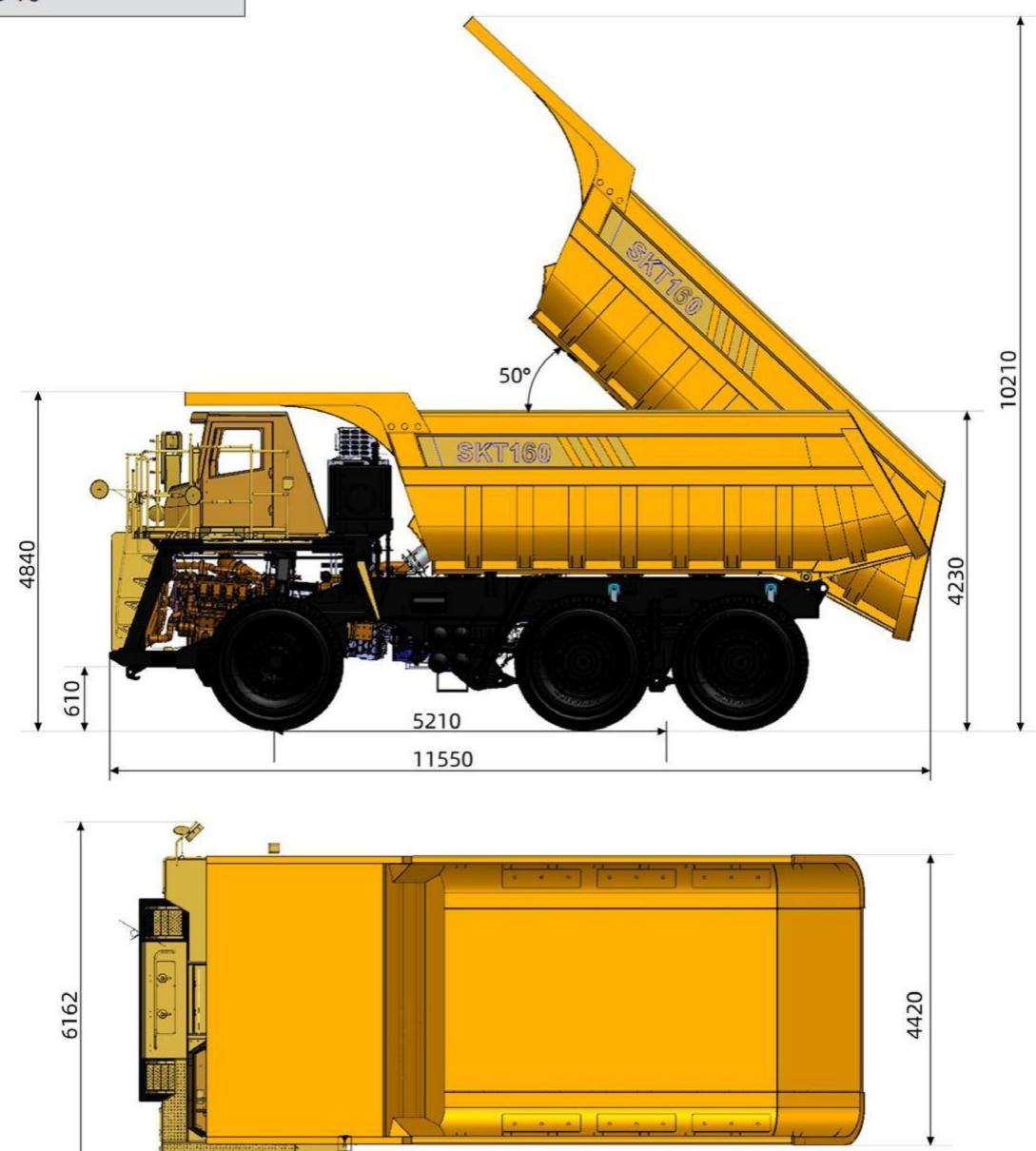


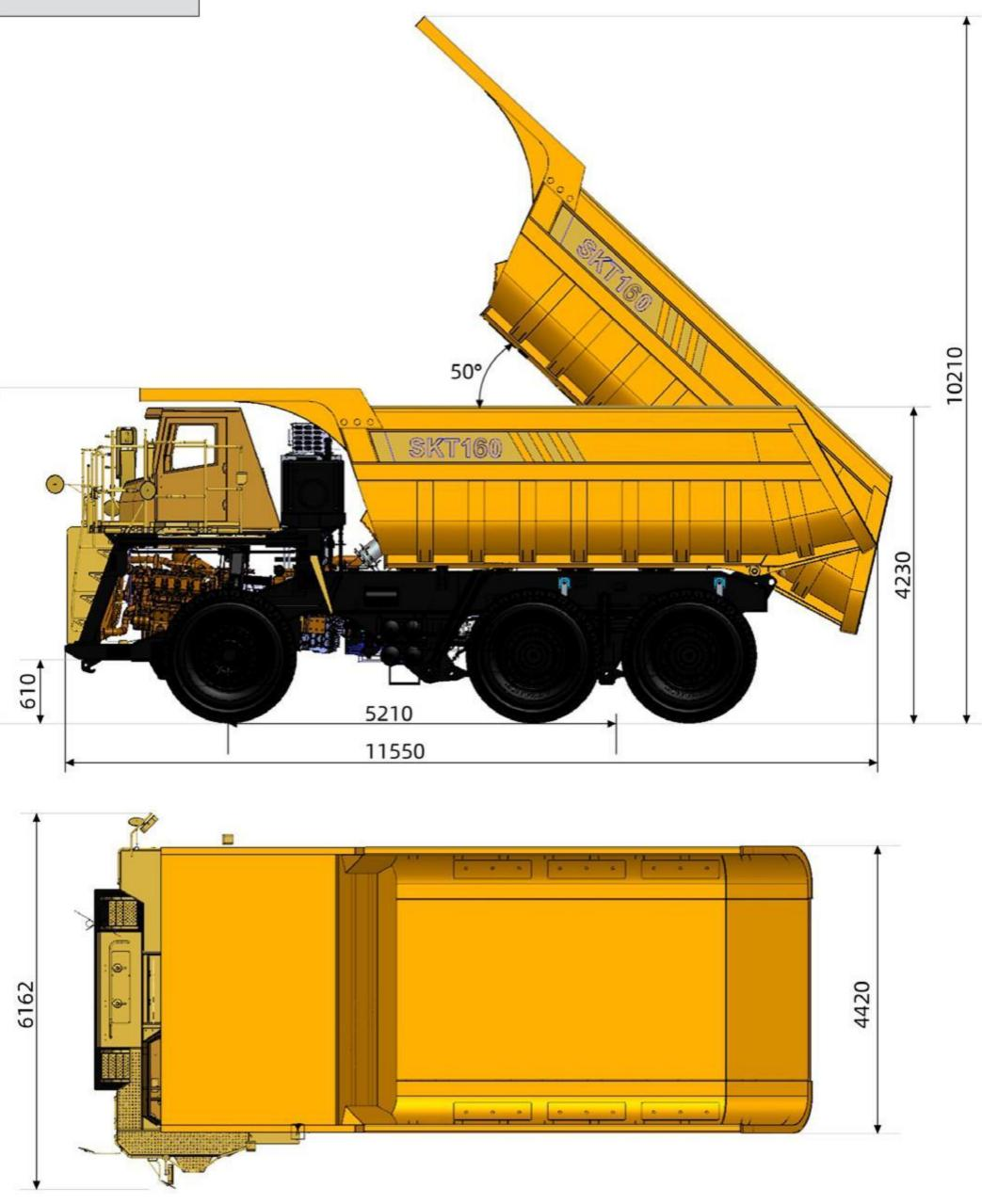


Dimension Unit:mm

* Dimensions may vary due to different configurations. The specific parameters are subject to actual conditions.

Sany SKT160S mining dump truck





Fluid Capacities	
Fluid Capacities	L
Engine (engine oil)	44
Cooling system (antifreeze)	85
Hydraulic oil tank (hydraulic oil)	600
Intermediate/rear axle (gear oil)	216
Transmission (transmission oil)	34
Motor - battery (coolant)	30

Weight Parameters

Item	kg	lb
Net weight	61,000	354,945
Rated payload	100,000	220,462
Max. gross weight	161,000	354,944

* The maximum gross vehicle weight (GVW) includes optional equipment, all accessories, fully filled fuel tank, loadings, etc; Overload will seriously deteriorate the lives of the components and the truck!

Main Configurations

Engine

- Model: Weichai WP17G770E304;
- Type: high pressure common rail, turbocharged intercooled;
- Rated power: 565kW/1900rpm;
- Max. torque: 3000Nm/1200rpm ~ 1600rpm;
- Number/type of cylinders: 8/V shape,turbocharged;
- Cylinder bore × stroke: Φ127mm×165mm/Φ5''×6.5'';
- Displacement: 16.72L.

Drive Motor

Electric drive system	Rated/peak power kW	Rated/peak torque Nm	Max. speed rpm
IM	140/310	900/2,300	3,600
ТМ	220/450	1,100/2,500	3,600

Brakes

- Service brake: All hydraulic brake system control. Independent circuits front and rear. Each circuit incorporates accumulator which stores energy to provide instant braking response;
- Front brake: dry disc brake;
- Pad area:1,400cm(217in²);
- Intermediate/rear brake: Oil-cooled, disc brake, dustproof & waterproof, maintenance-free;
- Total area of braking surface: 49,000cm(7,595in²);
- Parking brake: Hydraulically released, the spring pushes piston to load:
- Retarder brake: implement through rear brake hydraulic retarder;
- Emergency brake: Through solenoid valve to provide service brakes and parking brake control;
- Maximum power of electric braking: 560kW(751hp);
- Max. rated power of continuous braking: 250kW(335hp).

Steering

- Independent hydraulic steering with closed-center steering valve, pressure compensating piston pump and accumulator. Accumulator provides uniform steering regardless of engine speed. In the event of loss of engine power, it provides emergency power to system for steering;
- Min. turning radius: 13,500mm;
- The steering system meets the SAE1151/5010 standard.

Tires

- Standard: 21.00R35;
- Specification of wheel rim: 35-13.00/2.5;
- Under certain working conditions, TKPH(ton-Km/h) capabilities of standard tires could be exceeded. Please kindly consult tire manufacturers for optimum tire selection.

Frame

Dual variable-section box structures welded from high-strength alloy steel plates and steel castings, integrated with the FOPS/ ROPS structures to achieve excellent bending capacity, strong distortion resistance, endurant impact ductility and extended life.

Suspension

- Independent front suspension. The smaller swing arm motion reduces the lateral displacement of tires and prolongs the lives of tires. It features extended life and maintenance period.
- Front suspension travel: 160mm (6.3 in);
- Rear suspension travel: 140mm (5.5 in).

- Independently hydraulic system with retarders at limiting positions. Two 3-section hoist cylinders are mounted on both sides of the frame rails to keep stable of body while raises the body.
- Body hydraulic pump flow rate: (1,900rpm)323L/min (85USgal/min);
- Lifting≤ 20s, Lowering≤ 19s.

- Body

- The body is U- structure. The side plates are constructed from extra wide high tensile strength abrasion-resistant steel. The body is highly impact resistance and needs lower load height. Tilted angle 50°;
- Standard thickness: Floor: 16mm; Side: 10mm; Front: 10mm;
- Struck: 44m³(58yd³);
- Heaped 2:1 (SAE std): 61m³(80yd³).

Cab

- FOPS/ROPS certified. Equipped with integral four-pillar tipping protection design, adjustable cushioned seat, luxury upholstery, and tiltable and telescopic steering wheel to provide a comfortable operating space;
- The cab conforms to the requirements of ISO 3471. The cab provides a sound exposure Leq (equivalent sound level) of less than 78 dB(A) when tested with doors and windows closed.